

POSOW

A preparedness project for European Civil Protection















Mediterranean coastal sensitivity





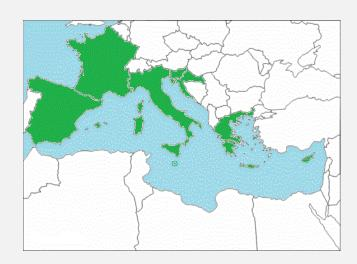
Target





Key points

- 24 months duration
- 5 partners
- Target: National and local authorities & NGOs
- Total budget : **606,112** €
- EC Contribution (75%): **453,770** €
- 8 European countries











Partners & beneficiaries

COORDINATION



PARTNERS









BENEFICIARIES

National Civil Protection

Local community

NGOs

PROFESSIONALS & VOLUNTEERS

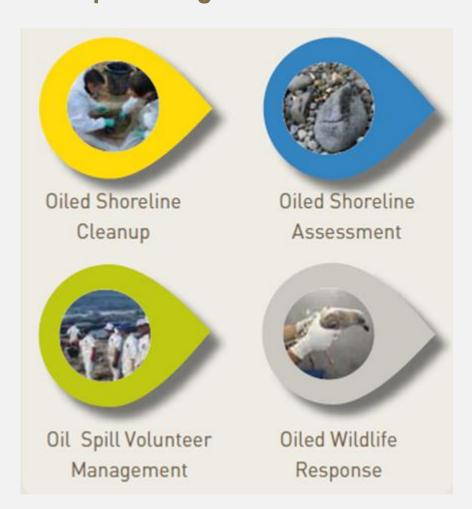
Croatia, Cyprus, France, Greece, Italy, Malta, Slovenia and Spain.

From:



Objectives

Harmonization of Procedures and tools Develop training form volunteers on:





Deliverables

Date of arrival

Work activities

Training Material Package:

- **PowerPoint Presentations**
- **Instructor Manuals**
- **Manuals**
- **Posters**







Deliverables

Capacity building:

- 2 training the trainers courses
- 8 National volunteer training courses

Information dissemination:

Website, brochure, movie



Croatia **Northern Croatian Littoral Southern Croatian Littoral** Greece **Attica** 201 **Central Macedonia Thessaly** May **Ionian Islands South Aegean -**23 Crete Italy Marche Veneto Apulia (Puglia) Slovenia – (Obalno-kraška) **Cyprus** Malta **France** Corsica Languedoc-Roussillon Provence-Alpes-Côte d'Azur Spain May Catalonia **Valencia Andalusia** 28-29 **Balearic Islands** Italy Calabria Sicily Lazio Liguria



Target audience

Training the trainers courses:

- Local authorities
- Local representative of Civil Protection
- Local NGOs

...to become local instructors

National volunteer training courses

...to establish a pool of volunteers



Management of the volunteers

GENERAL PRINCIPLES OF VOLUNTEER MANAGEMENT

Volunteer logistics management
Volunteers in the chain of command
Expected roles and tasks for volunteers
Personal Protective Equipment: features and proper use

TECHNICAL SUPPORT HANDOUTS

Template documentation
Volunteer registration form
Certificate for volunteering
Volunteers handout
Certificate for vehicles
Accident/near miss report
Example of site safety survey checklist





Oiled Shoreline Assessment


ASSESSMENT PRINCIPLES AND METHODOLOGY

Purpose
How to plan the survey
How to complete the assessment form

FORMS AND GUIDANCE DATASHEETS

Oiled shoreline assessment Form Field equipment checklist Photo scales

Sediment and exposure characterisation aid
Surface oil distribution/coverage estimation guide
Photographic guide: Shoreline substrate types
Photographic guide Oiling thickness & characterisation







Shoreline Clean-up

GENERAL PRINCIPLES AND ORGANISATION OF CLEANUP

Jobs for volunteers
General principles of cleanup

TECHNICAL DATASHEETS

Worksite organisation and preparation

Primary storage of waste

Base camp/rest area

Storage area for equipment and machinery

Decontamination of personnel

Decontamination of equipment

Preventive recovery of non-oiled debris and materials

Manual cleanup

Pumping of floating oil

Mechanical collection on the shoreline

Use of protection nets

Use of sorbents

Low pressure water jets (flooding, flushing)

Mechanical screening/manual sieving

Pebble cleanup in cages, wheelbarrows, oyster bags...

Pebble cleanup in a concrete mixer

Pressure washing of rocks and man-made structures

Recovery of effluents

Cleanup techniques decision matrices

Daily worksite form

Board of illustrations: mechanical equipment





Wildlife Response operations

GENERAL PRINCIPLES

Oiled wildlife response

The use and position of response volunteers

Jobs for volunteers

Vulnerable wildlife in the Mediterranean

Health and safety for volunteers

Health and safety on the oiled shoreline

Health and safety in a rehabilitation facility

Search and collection of animals

Animal transport

Animal arrival and reception

Intake and triage

Pre-wash care and stabilisation

The washing process

Post-wash care and waterproofing on pools

Release

What to expect as a volunteer

FORMS AND GUIDANCE DATASHEETS

Managing the early days of a wildlife response

Capturing live animals

Setup and layout of a forward holding centre

Overview of oiled wildlife rehabilitation

Working in the arrival and reception area

Medical record form

Holding a bird

Tubing a bird for rehydration

Daily routine – stabilisation

Daily routine – pre-wash care of stabilised birds

Setting up and running a command centre

Equipment for pre-wash care and stabilisation

Animal housing

Dealing with live oiled sea turtles

Contact details for incident assistance



Online Volunteers Database

- Ensure the availability and prompt response of volunteers in case of an oil spill
- Volunteers can register online when an incident occurs, or just after being trained
- Information registered volunteers:
 - Contacts,
 - Availability,
 - Previous experiences,
 - · Trainings, and
 - Specific skills.
- Reinforce response teams, when human resources is required



All Volunteers by admin — last modified Feb 06, 2013 04:02 PM						
				Search:		
	Type ≎	Name ≎	Skills	Country \$	Region \$	City ≎
	trainer	Helen Polychronopoulou	Oiled shoreline assessment, Oiled shoreline cleanup	GR	Athens	Pireas
	volunteer	isabella nicastro	Oiled shoreline assessment, Oiled shoreline cleanup, Oiled wildlife response, Volunteer Management, Ecology, Engineering, Communications, Heavy Machinery, Catering, First Aid	ΙΤ	Latium	rome
	volunteer	Apostolos Kaknis	Volunteer Management, Communications, First Aid	GR	Attika	Piraeus
	volunteer	Chrisophe Carrie	Oiled shoreline assessment, Oiled shoreline cleanup, Oiled wildlife response, Volunteer Management, Ecology, Engineering, Communications, First Aid	FR	Brittany	Brest- Bretagne
	volunteer	Souade Nasseri	Ecology, First Aid	MT	Malta	Tas- Sliema
	volunteer	SPYRIDON KOUTSOURIS	Volunteer Management, Ecology, Engineering, Communications, Heavy Machinery	GR	ATHENS	NEA SMYRNI



Key messages

- National practice and regulation applies
- Any volunteer contribution shall be supervised by the relevant competent authority
- Health and safety comes first
- Pre-planed and coordinated volunteer management to be considered by the competent authority within their contingency plan



Manuals & Brochure

Posters, Video & PPT

OPERATIONS IN A FACILITY

Key dates

Train the Trainer

National Courses



March 2013 April 2013

21-23 May 2013 28-30 May 2013

Sep 2013

Nov 2013



Follow-up

- Periodic refreshment courses
- Volunteers Database
- Continuous availability of material
- Extension of the project to other countries



More Information on

www.posow.org

